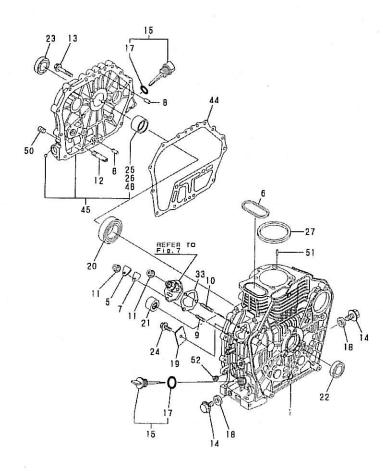
ig.1. CYLINDER BLOCK

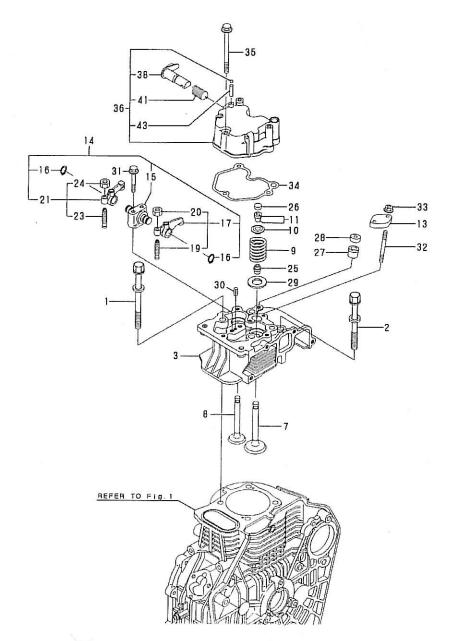


Remarks
(1)REPAIR PART.
NDER SIZED(U.S.=0.25)PART.
IDER SIZED(U.S.=0.50)PART.

Y00R6310 1. CYLINDER BLOCK

REF.	LEV.	PARTS NO.	DESCRIPTION	(A)=L10 (B)= (C)=	,,,,,,,,,,,,,,,,,,,,,,,,,,,,,,,,,,,,,,,		(D (E) (F)	=	W. 2003		
		7,11101101	DEGGIA TION	(A)	(B)	(C)	(D)	(E)	(F)	1	1
1	1	114310-01010	BLOCK ASSY, CYLINDER	1			• •				
5	1	114299-01830	COVER,(FO PUMP	i							
6	1	114699-01380	O-RING	1							
7	1	114250-01841	GASKET	1				100000	-		
8 -	1	114299-01600	PIN, 8X12	2							
9	1	26226-060182	STUD M 6X 18 PLATED	1							
10	1	26226-060222	STUD M 6X 22 PLATED	2	1000		0.000			-	
11	1	26366-060002	NUT M 6	3							
12	1	114299-35150	PIPE, L.O. INLET	1							
13	1	26106-080352	BOLT M 8X 35 PLATED	16					-		
14	1	114299-01690	PLUG M16	2							
15	1	114699-01760	CAP, W/LUB.OIL GAUGE	2							
17	2	114299-01950	O-RING	2							_
18	1	22190-160002	SEAL WASHER 16S	2							
19	1	114299-02030	RETAINER	1							
20	1	114650-02150	BALL BEARING	1							
21	. 1	24162-152220	NEEDLE, 152220	1							
22	1	24423-355008	SEAL, OIL	1							
23	1	24423-355008	SEAL, OIL	1							_
24	1	26106-080122	BOLT M 8X 12 PLATED	1							
25	1	114650-02200	MAIN BEARING US=0.25	1							2
26	1	114650-02210	MAIN BEARING US=0.50	1							3
27	1	114695-01330	GASKET ASSY, CYL. HEAD	1							-
33	1	114299-01800	SHIM SET	1							
44	1	114699-01410	GASKET, CRANK CASE	1					-	-	_
45	1	114310-01450	COVER(D, CRANK CASE	1							
48	2	114650-02100	BEARING, MAIN	1							1
50	1	23876-010000	PLUG PT1/8,SCREW	1							-
51	1	22312-040080	PIN 4X8,STRAIGHT	2							
52	1	23875-020000	PLUG PT1/4,STEEL	1							

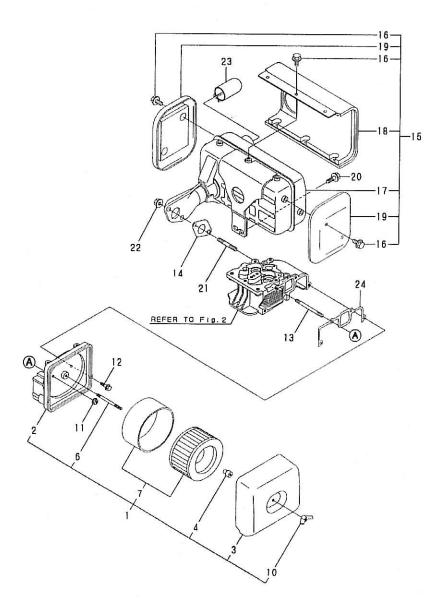
ig.2. CYLINDER HEAD & BONNET



Y00R6310 2. CYLINDER HEAD & BONNET

				(A)=L10 (B)=	00V6C/	A1T1A	(D (E			
				(C)=			(F)			
REF.	LEV.	PARTS NO.	DESCRIPTION			Q'	TY			1
				(A)	(B)	(C)	(D)	(E)	(F)	£ .
1	1	114310-01200	BOLT, CYL.HEAD A	2					1.7	1000
2	1	114310-01210	BOLT, CYL.HEAD B	2						
3	1	114310-11020	HEAD ASSY, CYLINDER	1						
7	1	114310-11100	VALVE, INTAKE	1						
8	1	114310-11110	VALVE, EXHAUST	1						
9	1	114310-11120	SPRING, VALVE	2						
10	1	114310-11180	RETAINER, SPRING	2						
11	1	114310-11930	COTTER ASSY	2						
13	1	114210-11900	RETAINER, NOZZLE	1						
14	1	114310-11250	SUPPORT ASSY, ROCKER	1						
15	2	114310-11260	SUPPORT, ROCKER ARM	1						
16	2	114310-11280	C TYPE RETAINING RIN	2						
17	2	114310-11650	ARM ASSY, INTAKE	1						
19	3	114299-11240	SCREW, ADJUSTING	1						
20	3	26856-060002	LOCK NUT 6	1						
21	2	114310-11660	ARM ASSY, EXHAUST	1						
23	3	114299-11240	SCREW, ADJUSTING	1						
24	3	26856-060002	LOCK NUT 6	1						
25	1	114650-11340	SEAL, VALVE STEM	2	200000000		X			
26	1	104211-11370	CAP, VALVE	2						
27	1	114771-11461	GASKET, NOZZLE	1						
28	1	114295-11470	SPACER, NOZZLE	1						
29	1	114699-11600	WASHER	2						
30	1	22351-040008	SPRING PIN 4X 8	11						
31	1	26106-080502	BOLT M 8X 50 PLATED	2						
32	1	26226-060552	STUD M6X 55 PLATED	2						
33	1	26366-060002	NUT M 6	2						
34	1	114310-11310	GASKET, BONNET	1						
35	1	26106-060652	BOLT M 6X 65 PLATED	3						
36	11	114310-11950	BONNET ASSY, HEAD	1				_		
38	2	114210-03590	SHAFT ASSY, DECOMP.	1						
41	2	114299-03640	SPRING, DECOMP.	1						
43	2	22312-030160	PARALLEL PIN 3X16	111						
						-				

ig.3. AIR CLEANER & MUFFLER

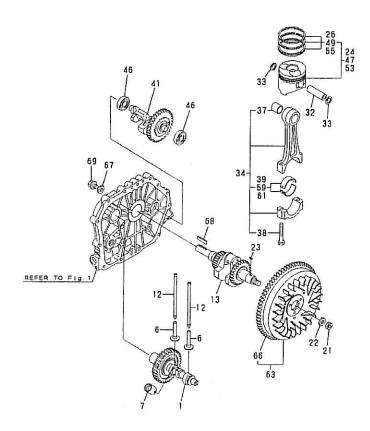


Y00R6310 3. AIR CLEANER & MUFFLER

					(B)= (C)=			(E)			
	REF.	LEV.	PARTS NO.	DESCRIPTION	:		a'	TY			I R
_					(A)	(B)	(C)	(D)	(E)	(F)	
	1	1	114310-12510	CLEANER ASSY, AIR	1					72.50	(1000 H
	2	2	114310-12020	BODY, AIR CLEANER	1						
	3	2	114210-12520	COVER, AIR CLEANER	1						
	4	2	114210-12560	NUT, WING	1						
	6	2	114210-12580	STUD BOLT	1						
	7	2	114210-12590	ELEMENT ASSY	1						
	10	2	114210-12600	KNOCKING KNOB	1						
	11	1	114299-12300	U-NUT	3						
	12	1	26106-060402	BOLT M 6X 40 PLATED	1						
	13	1	26226-060352	STUD M 6X 35 PLATED	3						
	14	1	114310-13200	GASKET, MUFFLER	1						
	15	1	114699-13559Z	MUFFLER ASSY	1						
	16	2	114699-13720	BOLT M6, FLANGE	10						
	17	2	114699-13561	MUFFLER	1						
	18	2	114699-13700	COVER A, MUFFLER	1						
	19	2	114699-13710	COVER B, MUFFLER	2						
	20	1	26106-080202	BOLT M 8X 20 PLATED	2						
	21	1	26216-080182	STUD M 8X 18 PLATED	2						
	22	1	26366-080002	NUT M B	2				Y//50 14		
	23	- 1	114699-13800	EXTENSION, EXH.	1						
	24	1	114310-12210	GASKET, AIR CLEANER	1						

# 15 NEW #	114699-13552	
200000		
		.4
	*	
-		
(
-		
		14

ig.4. CRANKSHAFT, PISTON & CAMSHAFT



Remarks (1)OVER SIZED(O.S.=0.25)PART. (2)OVER SIZED(O.S.=0.50)PART. 'NDER SIZED(U.S.=0.25)PART. IDER SIZED(U.S.=0.50)PART.

Y00R6310 4. CRANKSHAFT, PISTON & CAMSHAFT

					(B)= (C)=			(E)	=		
	REF.	LEV.	PARTS NO.	DESCRIPTION			Q'	TY			I R
A10					(A)	(B)	(C)	(D)	(E)	(F)	
0.	1	1	714310-14580	CAMSHAFT ASSY	1						
	6	1	114310-14200	TAPPET	2						
1222	7	1	114210-14300	TAPPET ASSY, ROLLER	1						
	12	1	114310-14400	ROD ASSY, PUSH	2	2007-1	2000		7		
	13	1	714310-21700	CRANKSHAFT(E-D ASSY	1						
	21	1	114699-21220	NUT	1						
	22	1	114699-21550	WASHER, FLYWHEEL	1						-
	23	1	22512-050140	KEY 5X 14	1						
	24	1	714310-22720	PISTON W/RINGS (D	1						
Section	26	2	714310-22500	RING SET, PISTON	1						
	32	1	114699-22300	PIN, PISTON D=23	1						
	33	1	129792-22400	CIRCLIP 23	2						
	34	1	714310-23700	ROD ASSY, CONNECTING	1						
	37	2	124060-23100	BUSH, PISTON PIN	1						
	38	2	119810-23200	BOLT, CONNECTING ROD	2						
	39	2	714650-23600	BEARING, CRANKPIN	1						
	41	1	714310-28510	SHAFT ASSY, BALANCER	1						
	46	1	24101-063040	BALL BEARING	2						
	47	81	714310-22620	PISTON W/RING OS=,25	1						1
	49	2	714310-22540	RING SET O.S=0.25	1						1
	53	1	714310-22580	PISTON W/RING OS=0.5	1						2
	55	2	714310-22550	RING SET O.S=0.50	1						2

BEARING, PIN(U.S=0.25

BEARING,PIN(U.S=0.50

FLYWHEEL, DE ASSY

GEAR, RING

WASHER

KEY 6.3X50

BOLT 7/16-20UNF

(A)=L100V6CA1T1A

59

61

66

67

68

714650-23610

714650-23620

114699-21590

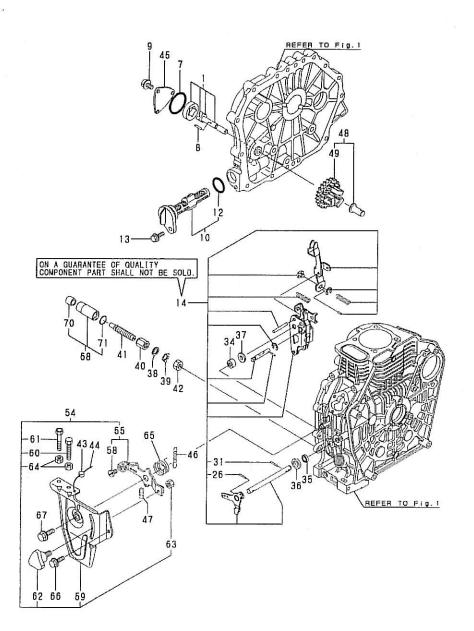
114662-21601

160842-21260

160842-21150

160842-21250

ig.5. LUB.OIL PUMP & GOVERNOR

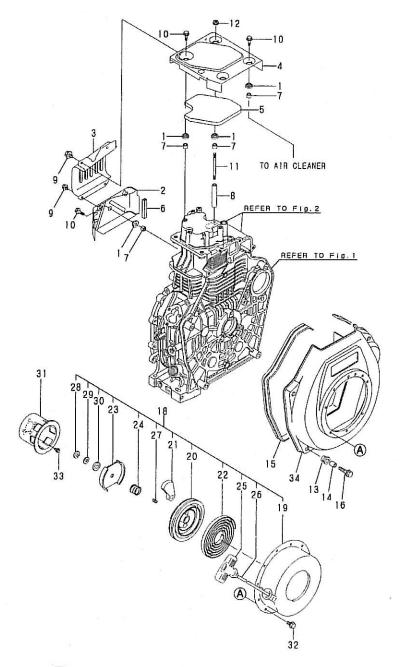


Y00R6310 5. LUB.OIL PUMP & GOVERNOR

(A)=L100V6CA1T1A	(D):
(B)=	(E):
(C)=	(E)

REF.	LEV.	PARTS NO.	DESCRIPTION			Q'	TY			1	R
				(A)	(B)	(C)	(D)	(E)	(F)		
1	1	114650-32010	PUMP ASSY, LUB.OIL	1							
7	1	114299-32570	O-RING, COVER	1							
8	1	22312-030160	PARALLEL PIN 3X16	1							
9	1	26106-060122	BOLT M 6X 12 PLATED	3							
10	1	114299-35110	FILTER CMP, LUB.OIL	1							
12	2	24341-000224	O-RING 1A S-22.4	1							
13	1	26106-060162	BOLT M 6X 16 PLATED	1							
14	1	114310-61500	LEVER ASSY, GOVERNOR	1							
26	2	22322-030200	TAPER PIN 3X20	1							
31	2	22322-030200	TAPER PIN 3X20	1							
34	1	114770-61520	BEARING, NEEDLE	2							
35	1	114299-61600	SEAL, OIL	1							
36	1	114770-61610	WASHER, THRUST	1							
37	1	114299-61190	WASHER, GOVERNOR	1							
38	1	114771-61810	WASHER, PLAIN 14	1							
39	1	114771-61830	PLATE	1							
40	1	114295-61940	NUT	1							
41	1	114771-66600	LIMITER ASSY, FUEL	1				200 90		100	2000
42	1	114771-66690	NUT M14	1							
43	1	135210-61090	LEAD	1							
44	1	22451-060000	WIRE 0.6	1							
45	1	114299-32070	COVER, LUB. OIL PUMP	1							
46	1	114310-66010	SPRING, REGULATOR	1							
47	1	114299-66200	SPRING, RETURN	1							- 50
48	1	714210-61700	GOVERNOR ASSY	1				2-23/65-			
49	2	114210-61290	WEIGHT ASSY, GOVERNOR	1							
54	1	114210-66500	SPEED CTRL, THAI	1		1272					
55	2	114210-66060	HANDLE ASY, REGULATOR	1							
58	3	26117-050089	BOLT M 5X 8 PLATED	1							
59	2	114210-66100	BRACKET, REGULATOR	1							
60	2	114299-66440	BOLT, ADJUSTING	1							
61	2	114299-67080	BOLT, ADJUSTING	1							
62	2	160725-78350	KNOB (W/M6X15)	1							
63	2	26347-060002	U-NUT M 6	1							_
64	2	26757-060002	NUT M 6	2							
65	1	114299-66250	SPRING, RETURN	1							
66	1	26106-060142	BOLT M 6X 14 PLATED	1							
67	1	26106-060202	BOLT M 6X 20 PLATED	1							
68	1	114771-61890	PROTECTOR CMP	1							
70	2	114771-61960	SPACER	1	22.0						
71	2	24311-000180	O-RING 1A P-18.0	1	•						

ig.6. COOLING & STARTING DEVICE



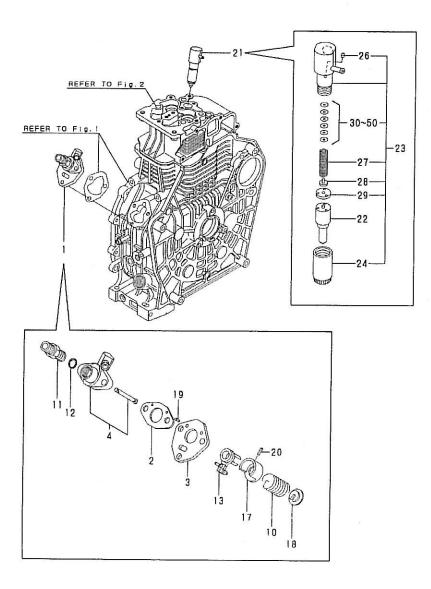
Y00R6310 6. COOLING & STARTING DEVICE

					(B)= (C)=			(E)			
	REF.	LEV.	PARTS NO.	DESCRIPTION		•••••	Q'	TY			I R
					(A)	(B)	(C)	(D)	(E)	(F)	
50000000	1	1	114299-45220	GROMMET, TANK	5						
	2	1	114310-45260	COVER B, SIDE (13)	1						
	3	1	114310-45270	COVER A, SIDE (13)	1						
	4	1	114310-45300	COVER, TOP(BLACK)(13)	1						
	5	1	114310-45310	DAMPER	1						
	6	1	114399-45320	RUBBER, SEAL	1						
	7	1	114399-45340	COLLAR, CYL.COVER	5						
	8	1	114310-45350	SPACER, TOP COVER	1						
	9	1	26106-060082	BOLT M 6X 8 PLATED	4						
	10	1	26106-060202	BOLT M 6X 20 PLATED	4						
	11	1	26226-060752	STUD M 6X 75	1						
	12	1	26366-060002	NUT M 6	1						
	13	1	114299-45300	RUBBER, CUSHION	4						
	14	1	114299-45310	COLLAR, FAN CASE	4						
	15	1	114699-45330	SEAL, FAN CASE	1						
	16	1	114299-45350	BOLT, FAN CASE	4						
	18	1	114699-76251	RECOIL ASSY	1						
	19	2	114699-76510	CASE, STARTER	1						
	20	2	114699-76520	REEL, RECOIL	1						
	21	2	114699-76531	RATCHET	2						
	22	2	114699-76540	SPRING, SPIRAL	1						
	23	2	114699-76551	GUIDE, RATCHET	1						
	24	2	114699-76560	SPRING, FRICTION	1						
	25	2	114699-76620	KNOB, STARTER	1						
	26	2	114699-76630	ROPE, STARTER	1						
	27	2	114699-76650	SPRING, RETURN	1						
	28	2	114699-76660	RETAINING RING	1						
	29	2	114699-76670	WASHER	1			2019			
	30	2	114699-76680	WASHER IN NYLON	1						
	31	1	114699-76592	PULLEY, STARTER	1						
77.100.110	32	1	26106-060082	BOLT M 6X 8 PLATED	4						
	33	1	26106-060122	BOLT M 6X 12 PLATED	3						
	34	1	114310-45100	FAN CASE(SILVER)(17)	1						

(A)=L100V6CA1T1A

A.	18 NEW #	114699-76	59Z	
1,-			3	
31 .	å:			
-			¥	
1 3 	*	4		
-				

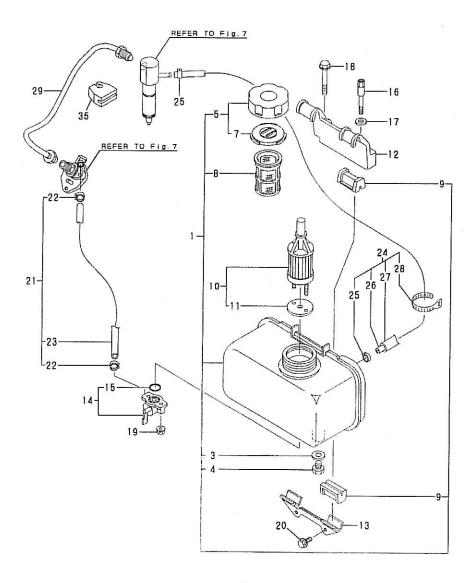
ig.7. FUEL INJECTION PUMP & FUEL INJECTION VALVE



Y00R6310 7. FUEL INJECTION PUMP & FUEL INJECTION VALVE

				(B)= (C)=			(E)			
REF.	LEV.	PARTS NO.	DESCRIPTION	(A)	(B)	a' (C)	TY (D)	(E)	(F)	1
1	1	714310-51100	PUMP ASSY, F.INJECT.	1	(-)	1-7	(-)	(-)	.,	
2	2	105546-51020	GASKET	1						
3	2	114250-51080	PLATE	1						
4	2	114310-51200	BODY, F. I. PUMP	1						
10	2	114250-51160	SPRING	1						
11	2	114210-51300	VALVE ASSY, DELIVERY	1						
12	2	124550-51350	GASKET, DELIVERY	1						
13	2	114250-51600	LEVER ASSY, CONTROL	1						
17	2	114250-51640	SEAT (A), SPRING	1						
18	2	114250-51650	SEAT (B), SPRING	1			-			
19	2	22351-020006	SPRING PIN 2X 6	2						
20	2	22351-030008	SPRING PIN 3X 8	1						
21	1	714310-53100	FUEL INJECTOR	1					300	
22	2	114310-53000	NOZZLE ASSY	1						
23	2	114210-53100	HOLDER ASSY, NOZZLE	1						
24	3	114210-53080	NUT.NOZZLE	1					1000	180 70
26	3	114210-53330	PIN	1						
27	3	114210-53120	SPRING,NOZZLE	1						
28	3	114210-53130	SEAT,SPRING	1						
29	3	114210-53140	SPACER ASSY, VALVE	1						
30	3	114210-53410	SHIM(T=1.00	1						
31	3	114210-53420	SHIM(T=1.05	1						
32	3	114210-53430	SHIM(T=1.10	1						
33	3	114210-53440	SHIM(T=1.15	1						
34	3	114210-53450	SHIM(T=1.20	1						
35	3	114210-53460	SHIM(T=1.25	1						
36	3	114210-53470	SHIM(T=1.30	1						
37	3	114210-53480	SHIM(T=1.35	1						
38	3	114210-53490	SHIM(T=1.40	1						
39	3	114210-53500	SHIM(T=1.45	1						
40	3	114210-53510	SHIM(T=1.50	1						
41	3	114210-53520	SHIM(T=1,55	1						
42	3	114210-53530	SHIM(T=1.60	1						
43	3	114210-53540	SHIM(T=1,65	1						
44	3	114210-53550	SHIM(T=1.70	1						
45	3	114210-53560	SHIM(T=1.75	1						
46	3	114210-53570	SHIM(T=1.80	1						-
47	3	114210-53580	SHIM(T=1.85	- 1						
48	3	114210-53590	SHIM(T=1.90	1						
49	3	114210-53600	SHIM(T=1.95	1						
50	3	114210-53610	SHIM(T=2.00	i						

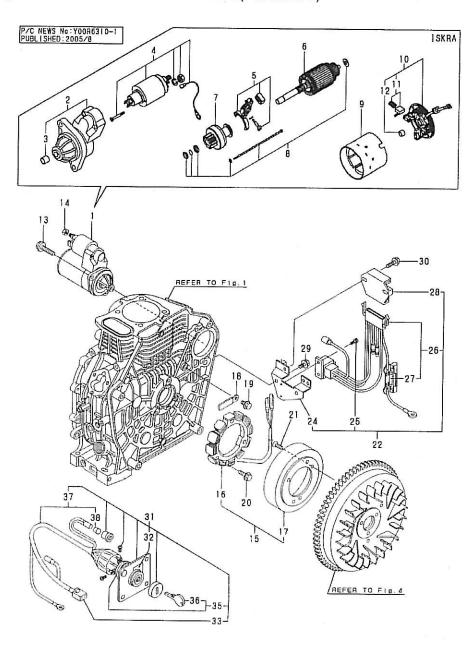
ig.8. FUEL TANK & FUEL PIPE



Y00R6310 8. FUEL TANK & FUEL PIPE

					(A)=L10 (B)=	00V6C	41T1A	(D			
					(C)=			(E (F)			
REF.	LEV.	PARTS NO.	DESCRIPTION				a'	TY			1 6
					(A)	(B)	(C)	(D)	(E)	(F)	
1	1	714310-55700	TANK,FUEL(BLACK)(13)		1						
3	3	23414-080000	GASKET 8, ROUND		1						
4	3	105300-55080	PLUG, DRAIN		1						
5	2	114288-55041	CAP ASSY, FUEL TANK		1						
7	3	114288-55081	VALVE		1						
8	2	114299-55100	FILTER, FUEL OIL		1						
9	2	114250-55201	DAMPER, FUEL TANK	5.46	4						
10 11	1	114250-55121	FILTER, FUEL OIL		1						
*	2	114250-55130	GASKET	1,40.	1_						
12 13	1	114310-55230 114210-55210	STAY B, FUEL TANK		1						
14	1	114250-55301	STAY A, FUEL TANK COCK		1 1						
15	2	24341-000150	O-RING 1A S-15.0			-					- 105
16	1	114210-55810	BOLT, LIFTING		1						
17	1	22117-080000	WASHER 8		1						
18	1	26106-080452	BOLT M 8X 45 PLATED		1						
19	1	26366-060002	NUT M 6		2						
20	1	26106-060162	BOLT M 6X 16 PLATED		2						
21	1	114770-59030	PIPE ASSY, FUEL OIL		1						
22	2	114270-59010	CLIP,HOSE		2						
23	2	114268-59061	PIPE, FUEL OIL		1						
24	1	114310-59300	PIPE ASSY, RETURN		1					-	
25	2	124722-59050	CLAMP 9		2						
26	2	114310-59060	PIPE, FUEL RETURN		1						
27	2	114310-59310	TUBE, PROTECTOR		1						
28	2	121750-59890	CLAMP 140		1						
29	1	114310-59800	PIPE, FUEL INJECTION		1						
35	1	114650-59850	BRACKET, PIPE		1					0. 200	
									Carrie		
						-					

ig.9. STARTING MOTOR & DYNAMO(PREVIOUS)



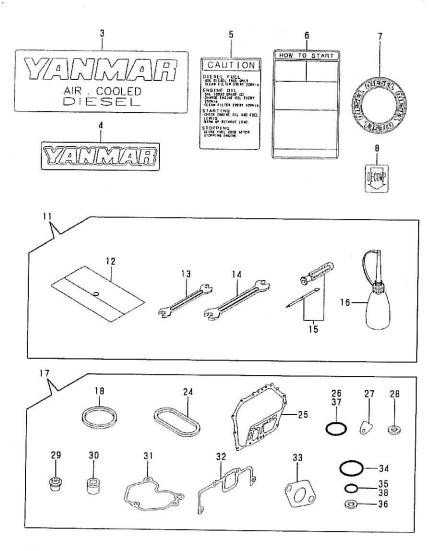
Y00R6310 9. STARTING MOTOR & DYNAMO(PREVIOUS)

					(B)= (C)=			(E)			
	REF.	LEV.	PARTS NO.	DESCRIPTION	(0)-		Oʻ		-		
	.,		PAIGUNO.	DESCRIPTION	(A)	(B)	(C)	(D)	(E)	(F)	l.
	1	1	114399-77010	STARTER(ISKRA 12V	1	(0)		(6)	(-/	.,	
	2	2	114399-77150	GEAR CASE ASSY	1						
1	3	3	114399-77030	BUSH	1						
	4	. 2	114399-77060	MAGNETIC SWITCH ASSY	1						
	5	2	114399-77180	SHIFT LEVER KIT	1						
	6	2	114399-77110	ARMATURE ASSY	1						
	7	2	114399-77040	PINION CLUTCH ASSY	1	- 12					
	8	2	114399-77770	THROUGH BOLT ASSY	1						
	9	2	114399-77130	YOKE ASSY	1						
27	10	2	114399-77140	REAR COVER ASSY	1					100	(4000)
	11	3	114399-77160	BRUSH HOLDER ASSY	1						
1	12	3	114399-77050	BUSH	1						
(J = 108	13	1	26106-100302	BOLT M10X 30 PLATED	2						_
	14	1	26716-080002	NUT M B	1						
	15	1	114399-78260	DYNAMO ASSY	1						
	16	2	114399-78730	STATOR ASSY	1						
	17	2	114399-78740	WHEEL, DYNAMO	i						
	18	1	160710-78710	CLAMP, CORD	1						*
	19	1	26106-060122	BOLT M 6X 12 PLATED							-
	20	1	26106-060202	BOLT M 6X 20 PLATED	3						
	21	1	26577-060142	SCREW M 6X 14	3						
	22	1	114399-77550	REG. & HARNESS ASSY	1	-					-
	24	3	114399-77400	BRACKET, HARNESS	1						
	25	3	26023-040102	SCREW M 4X 10	2						
	26	3	114399-77540	HARNESS, WIRE	1						
	27	4	29411-200000	FUSE (20A), CARTRIDGE	2						
	28	2	114399-77710	REGULATOR	1						
	29	1	26106-060122	BOLT M 6X 12 PLATED	2						-
	30	1	26106-060202	BOLT M 6X 20 PLATED	2						
	31	1	114351-77500	PANEL ASSY, KEYSWITCH	1						
	32	2	105198-07120	LABEL, STARTER	1						
	33	2	114351-77520	JOINT	1						
	35	2	106100-77620	SWITCH, KEY	1						
	36	3	106100-77630	KEY, STARTER	1						_
	37	2	114351-77700	HARNESS, WIRE	1						
	38	3	29220-083200	BULB (12V/3.4W)	1						

(A)=L100V6CA1T1A

arks PIECE SET

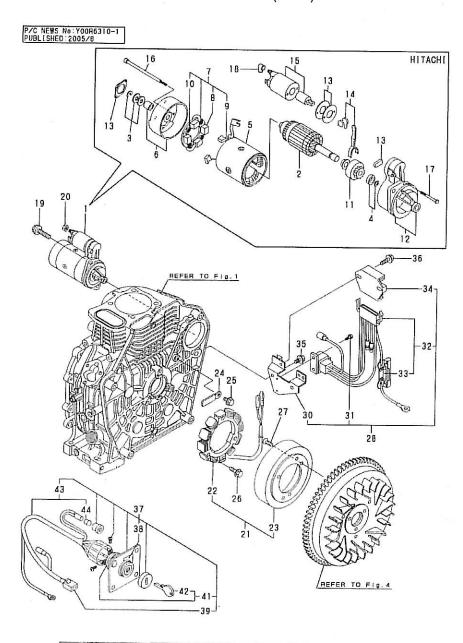
ig.10. TOOL, LABEL & GASKET SET



Y00R6310 10. TOOL, LABEL & GASKET SET

				(A)=L100V6CA1T1A (D)=							
				(B)= (C)=			(E (F				
REF.	LEV.	DADTO NO		(0)-				1-			
NEF.	LEV.	PARTS NO.	DESCRIPTION		·		TY			1	R
3	1	114299-07100	LABEL, AIR COOLED	(A)	(B)	(C)	(D)	(E)	(F)	-	
4	1	114299-07110	LABEL, YANMAR	1							
5	1	114210-07120	LABEL, CAUTION	1							
6	1	114210-07130	LABEL HOW TO START-E	<u></u>						-	
7	1	114299-07160	LABEL, DIESEL	1							
8	1	114210-07200	LABEL, DECOMPRESSION	1							
11	1	114299-92590	TOOL ASSY	1							_
12	2	114299-92600	TOOL BAG	1							
13	2	114299-92710	SPANA	1							
14	2	114299-92720	SPANA							-	_
15	2	114299-92730	DRIVER	1							
16	2	114299-92740	FITTING, FUEL	1							
17	1	714310-92600	GASKET SET(NON-ASB.)	1			-			-	-
18	2	114695-01330	GASKET ASSY, CYL. HEAD	1							1
24	2	114699-01380	O-RING	1							
25	2	114699-01410	GASKET, CRANK CASE	1	57775					-	-
26	2	114299-01950	O-RING	2							
27	2	114250-01841	GASKET	1							
28	2	22190-160002	SEAL WASHER 16S								_
29	2	114650-11340	SEAL, VALVE STEM	2							
30	2	114771-11461	GASKET, NOZZLE	1							85
31	2	114310-11310	GASKET, HOZZEE	1							_
32	2	114310-11310	GASKET, BONNET	1							
33	2	114310-13200	GASKET, MUFFLER	1							
34	2	114299-32570	O-RING, COVER				_				_
35	2	24341-000100	O-RING, COVER O-RING 1A S-10.0	1 1							
36	2	23414-080000	GASKET 8, ROUND	1							
37	2	24341-000224	O-RING 1A S-22.4								-
38	2	24341-000150	O-RING 1A 5-22.4	1							
	1000	27077 000100	0-1(IIIO 1A 0-10,0	•							
	NSC (0) - 3(4)										-
								-	-	-	-
											-
											-
		_									
									-	-	-
											-
		4									

ig.11. (9A)STARTING MOTOR & DYNAMO(NEW)



Remarks AKER CHANGED. DM ENGINE NO.M00178

Y00R6310 11. (9A)STARTING MOTOR & DYNAMO(NEW)

				(B)= (E)=							
				(C)=			(F)	=			
REF.	LEV.	PARTS NO.	DESCRIPTION			Q"	TY			1	
				(A)	(B)	(C)	(D)	(E)	(F)		
1	1	114362-77011	STARTER(HITACHI 12V	1				,_,			_
2	2	114381-77110	ARMATURE	1							
3	2	X2114811000	WASHER KIT, THRUST	1							
4	2	X2114715500	STOPPER SET, PINION	1						-	-
5	2	114381-77130	COIL ASSY, FIELD	1							
6	2	114381-77140	COVER, REAR	1							
7	2	114371-77160	HOLDER ASSY, BRUSH	1							-
В	3	114371-79040	BRUSH (-)	2							
9	3	114371-79050	BRUSH (+)	1							
10	3	114371-79060	SPRING, BRUSH	4				7000		-	-
11	2	X211485016	PINION ASSY	1							
12	2	114381-77151	HOUSING ASSY, GEAR	1							
13	2	114371-77170	COVER KIT, DUST	1						-	_
14	2	114371-77180	SHIFT LEVER KIT	1							
15	2	124298-77020	SWITCH, MAGNET	1							
16	2	124195-77770	THROUGH BOLT	2		-			Sec. 1100 Sec.		-
17	2	114371-79070	BOLT M 6X 37	2							
18	2	X2114274200	COVER, TERMINAL	1							
19	1	26106-100302	BOLT M10X 30 PLATED	2							_
20	1	26716-080002	NUT M 8	1							
21	1	114399-78260	DYNAMO ASSY	1							
22	2	114399-78730	STATOR ASSY	1							-
23	2	114399-78740	WHEEL, DYNAMO	1							
24	1	160710-78710	CLAMP, CORD	1							
25	1	26106-060122	BOLT M 6X 12 PLATED	1		10000	-	-			-
26	1	26106-060202	BOLT M 6X 20 PLATED	3							
27	1	26577-060142	SCREW M 6X 14	3							
28	1	114399-77550	REG. & HARNESS ASSY	1							-
30	3	114399-77400	BRACKET, HARNESS	1							
31	3	26023-040102	SCREW M 4X 10	2							
32	3	114399-77540	HARNESS, WIRE	1					-	-	_
33	4	29411-200000	FUSE (20A), CARTRIDGE	2							
34	_ 2	114399-77710	REGULATOR	1							
35	1	26106-060122	BOLT M 6X 12 PLATED	2							-
36	1	26106-060202	BOLT M 6X 20 PLATED	2							
37	1	114351-77500	PANEL ASSY, KEYSWITCH	1							
38	2	105198-07120	LABEL, STARTER	1						-	-
39	2	114351-77520	JOINT	i							
41	2	106100-77620	SWITCH, KEY	i							
42	3	106100-77630	KEY, STARTER	1							-
43	2	114351-77700	HARNESS, WIRE	1							
44	3	29220-083200	BULB (12V/3.4W)	1							
			, , , , , , , , , , , , , , , , , , ,			-					-

(A)=L100V6CA1T1A